

Technical Data Sheet

DOWSILTM 888 Silicone Joint Sealant

FEATURES & BENEFITS

- Can be extruded from -20 to 120°F.
- May be used in joints that are not uniform in width.
- Movement capability 100% extension and 50% compression.
- Low modulus.
- Weather and UV resistant.
- Fuel resistant-short term exposure.
 Refer to Dow form number 62–207
 for more information.
- One component, cold applied, ready-to-use as supplied; dispensed directly from the bulk container into the joint by hand or with an air-powered pump.
- Unprimed adhesion primer is not required for bonding to Portland cement concrete. For optimum adhesion, the surface must be clean, dry and frost-free.
- Cure time typically, the sealant will have a skin-over time of one hour or less at standard conditions.

COMPOSITION

One-part, cold applied, non-sag silicone sealant.

Non-sag silicone joint sealant for Portland cement concrete pavement joints.

APPLICATIONS

- DOWSILTM 888 Silicone Joint Sealant can be used for concrete to concrete pavement joints.
- For use in new construction, repair or remedial applications. DOWSIL 888
 Silicone Joint Sealant may be used to seal joints that are not uniform in width
 provided the movement capability of the sealant is not exceeded. May also be
 used in joints with minor spalling.

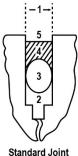
TYPICAL PROPERTIES

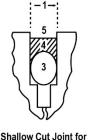
Specification Writers: These values are not intended for use in preparing specifications.

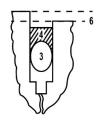
| Test* - Property | Result | D 5893 Requirement |
|--|------------|-------------------------|
| As Supplied | | |
| Color | Gray | |
| ASTM D 2202, Slump | Pass | < 0.30 inches |
| ASTM C 1183, Extrusion Rate, minimum | 72 mL/min | 20 mL/min |
| ASTM C 679, Tack Free Time | Pass | 5 hours max |
| ASTM C 792, Heat Aging | 3.05% | 10% loss max |
| ASTM C 661, Durometer Shore A-2 | 15 | 25 maximum |
| ASTM C 792, Specific Gravity | 1.48 | |
| Cure Time, ½" x ½"x 2" (73°F, 50% R.H.) | Pass | 21 day Cure |
| As Cured – 21 days at 25°C (77°F) and 50% R | H | |
| Bond, Non-Immersed | Pass | No cracks or separation |
| Bond, Water Immersed | Pass | No cracks or separation |
| Bond, Oven Aged | Pass | No cracks or separation |
| ASTM D 412 (Die C), Ultimate Elongation | ≥ 1000% | 600% min |
| ASTM D 412 (Die C), Tensile Stress @ 150% | 28 psi | 45 psi max |
| ASTM C 793, Effects of Accelerate Weathering | Pass | 5,000 hours |
| Resilience | 77% | 75% min |
| ASTM C719, Joint Movement Capability, +100/-50 percent, 10 cycles | No failure | |

^{*}ASTM: American Society for Testing and Materials.

Figure 1: Good Joint Design







d Joint Shallow Cut Joint fo New Construction

Design if Grinding is Anticipated

- Joint width wide enough to accommodate movement. (For additional information on joint width, see papers by Spells and Klosowski, "Silicone Sealants for Use in Concrete Construction," Vol. 1, No. 1, American Concrete Institute, SP-70, 1981; J.B. Cook, "Construction Sealants and Adhesives," Wiley-Interscience, 1970; and J.M. Klosowski, "Sealants in Construction," Marcel Dekker, 1989.).
- Joint sawed deep enough to allow backer rod/sealant placement and space for pumping of old sealant compounds. NOTE: This applies to standard joints only; void space beneath backer rod in new construction is not needed.
- 3. Proper backer rod placement to prevent three-sided adhesion.
- 4. Sealant installed to proper depth and width.
- 5. Sealant recessed a minimum of 3/8 inch to 1/2 inch (9.53 mm to 12.7 mm) below pavement surface.
- 6. Depth of lowest slab determines the amount of recess required if grinding is anticipated; once grinding is complete, the sealant will have proper recess below the pavement surface.

DESCRIPTION

DOWSIL 888 Silicone Joint Sealant is a one-part, non-sag silicone material that cures to a low-modulus silicone rubber upon exposure to atmospheric moisture. Can be applied over a wide temperature range.

APPLICABLE STANDARDS

- ASTM D 5893 Type NS
- FAA P-605 for silicone joint sealants
- Meets SS-S-200E (section 4.4.12) Flame Test Requirements
- EN 14187-5 Hydrolysis Test

HOW TO USE

Please refer to the Dow Silicone Pavement Sealants Installation Guide

HANDLING
PRECAUTIONS
PRODUCT SAFETY
INFORMATION REQUIRED FOR
SAFE USE IS NOT INCLUDED IN
THIS DOCUMENT. BEFORE
HANDLING, READ PRODUCT

AND SAFETY DATA SHEETS
AND CONTAINER LABELS FOR
SAFE USE, PHYSICAL AND
HEALTH HAZARD
INFORMATION. THE SAFETY
DATA SHEET IS AVAILABLE ON
THE DOW WEBSITE AT
WWW.CONSUMER.DOW.COM,
OR FROM YOUR DOW SALES
APPLICATION ENGINEER, OR
DISTRIBUTOR, OR BY CALLING
DOW CUSTOMER SERVICE.

USABLE LIFE AND STORAGE

Keep stored in original, unopened containers at or below 32°C (90°F). Refer to product packaging for "Use By" date. Keep containers tightly closed.

PACKAGING INFORMATION

DOWSIL 888 Silicone Joint Sealant is supplied in 29 fl oz (857 mL) disposable plastic cartridges, 4.5 gal (17 L) bulk pails, and 50 gal (189 L) bulk drums.

LIMITATIONS

DOWSIL 888 Silicone Joint Sealant is not recommended for continuous water immersion. It should not be applied in totally confined spaces where the sealant is not exposed to atmospheric moisture.

Not intended for use with asphalt.

The sealant should never be applied to wet or damp asphalt or concrete pavements or installed during inclement weather.

Dow does not promote or warrant the use of Dow sealants in applications associated with spill containment areas of any kind.

This product is neither tested nor represented as suitable for medical or pharmaceutical uses.

SHIPPING LIMITATIONS
None.

UNRESTRICTED - May be shared with anyone

[®]TM The DOW Diamond and DOWSIL are trademarks of The Dow Chemical Company Semco® is a registered trademark of PRC-Desoto International, Inc.

UL® is a registered trademark of Underwriters Laboratories, Inc.

DOWSILTM 888 Silicone Joint Sealant

© 2017 The Dow Chemical Company. All rights reserved.

HEALTH AND ENVIRONMENTAL INFORMATION

To support customers in their product safety needs, Dow has an extensive Product Stewardship organization and a team of product safety and regulatory compliance specialists available in each area.

For further information, please see our website, www.consumer.dow.com or consult your local Dow representative.

LIMITED WARRANTY INFORMATION – PLEASE READ CAREFULLY

The information contained herein is offered in good faith and is believed to be accurate. However, because conditions and methods of use of our products are beyond our control, this information should not be used in substitution for customer's tests to ensure that our products are safe, effective, and fully satisfactory for the intended end use. Suggestions of use shall not be taken as inducements to infringe any patent.

Dow's sole warranty is that our products will meet the sales specifications in effect at the time of shipment.

Your exclusive remedy for breach of such warranty is limited to refund of purchase price or replacement of any product shown to be other than as warranted.

TO THE FULLEST EXTENT PERMITTED BY APPLICABLE LAW, DOW SPECIFICALLY DISCLAIMS ANY OTHER EXPRESS OR IMPLIED WARRANTY OF FITNESS FOR A PARTICULAR PURPOSE OR MERCHANTABILITY.

DOW DISCLAIMS LIABILITY FOR ANY INCIDENTAL OR CONSEQUENTIAL DAMAGES.

www.consumer.dow.com

Table 1: Recommended Backer Rod Installation (Shallow Cut)¹

| Measured in Inches | | | | | | |
|-------------------------|-------------|-------------------|----------------------------|------------|-----------|---------|
| Joint Width | 1/4 | 3/8 | 1/2 | 3/4 | 1 | > 1 |
| Recessed Below Surface | 3/8 | 3/8 | 3/8 to 1/2 | 3/8 to 1/2 | 1/2+ | Contact |
| Sealant Thickness | 1/4 | 1/4 | 1/4 | 3/8 | 1/2 | Dow |
| Backer Rod Diameter | 3/8 | 1/2 | 5/8 | 7/8 | 11/4 | |
| Total Joint Depth | $1-1^{1}/8$ | $1^{1}/8-1^{1}/4$ | $1^{1}/_{4}$ $-1^{3}/_{8}$ | 15/8-13/4 | 21/4-23/8 | |
| Measured in Millimeters | | | | | | |
| Joint Width | 6 | 9 | 13 | 19 | 25 | |
| Recessed Below Surface | 9 | 9 | 9 to 13 | 9 to 13 | 13+ | |
| Sealant Thickness | 6 | 6 | 6 | 9 | 13 | |
| Backer Rod Diameter | 9 | 13 | 16 | 22 | 32 | |
| Total Joint Depth | 25–29 | 29–32 | 32–35 | 41–45 | 57–60 | |

¹On road surfaces where grinding is planned at a later date, the sealant and backer rod should be installed so that sealant is approximately 3/8 inch (9.35 mm) below the road surface after grinding is complete. An additional small amount should be added to allow for surface imperfections on the bottom and to provide room for old sealant to pump up from below during rehabilitation work in the summer months.

